PRIMARY RESEARCH ARTICLE

Higher yields and lower methane emissions with new rice cultivars

Yu Jiang^{1,2*} | Kees Jan van Groenigen^{3,4*} | Shan Huang⁵ | Bruce A. Hungate⁶ | Chris van Kessel⁴ | Shuijin Hu^{1,7} | Jun Zhang² | Lianhai Wu⁸ | Xiaojun Yan¹ | Lili Wang¹ | Jin Chen⁹ | Xiaoning Hang¹⁰ | Yi Zhang¹ | William R. Horwath¹¹ | Rongzhong Ye¹² | Bruce A. Linquist⁴ | Zhenwei Song² | Chengyan Zheng² | Aixing Deng² | Weijian Zhang^{1,2}

¹Institute of Applied Ecology, Nanjing Agricultural University, Nanjing, China

²Institute of Crop Sciences, Chinese Academy of Agricultural Sciences/Key Laboratory of Crop Physiology and Ecology, Ministry of Agriculture, Beijing, China

³Geography, College of Life and Environmental Sciences, University of Exeter, Exeter, UK

Revised: 15 March 2017

⁴Department of Plant Sciences, University of California, Davis, CA, USA

⁵Jiangxi Key Laboratory of Crop Physiology, Ecology and Genetic Breeding, Jiangxi Agricultural University, Nanchang, China

⁶Center for Ecosystem Science and Society, Northern Arizona University, Flagstaff, AZ, USA

⁷Department of Plant Pathology, North Carolina State University, Raleigh, NC, USA

⁸Sustainable Soils and Grassland Systems Department, Rothamsted Research, Okehampton, UK

⁹Soil and Fertilizer & Resources and Environmental Institute, Jiangxi Academy of Agricultural Science, Nanchang, China

¹⁰Institute of Agricultural Resources and Environment, Chongqing Academy of Agricultural Science, Chongqing, China

¹¹Department of Land, Air and Water Resources, University of California, Davis, CA, USA

¹²Plant and Environmental Sciences, Clemson University, Clemson, SC, USA

Correspondence

Weijian Zhang, Institute of Applied Ecology, Nanjing Agricultural University, Nanjing, China. Email: zwj@njau.edu.cn

Funding information

National Key Research and Development Program China, Grant/Award Number: 2016YFD0300903, 2016YFD0300501, 2015BAC02B02; Agro-scientific Research in the Public Interest, Grant/Award Number: 201503122; Central Public interest Scientific Institution Basal Research Fund of Institute of Crop Science; Innovation Program of CAAS, Grant/Award Number: Y2016PT12, Y2016XT01; China Scholarship Council

Abstract

Breeding high-yielding rice cultivars through increasing biomass is a key strategy to meet rising global food demands. Yet, increasing rice growth can stimulate methane (CH₄) emissions, exacerbating global climate change, as rice cultivation is a major source of this powerful greenhouse gas. Here, we show in a series of experiments that high-yielding rice cultivars actually reduce CH₄ emissions from typical paddy soils. Averaged across 33 rice cultivars, a biomass increase of 10% resulted in a 10.3% decrease in CH₄ emissions in a soil with a high carbon (C) content. Compared to a low-yielding cultivar, a high-yielding cultivar significantly increased root porosity and the abundance of methane-consuming microorganisms, suggesting that the larger and more porous root systems of high-yielding cultivars facilitated CH₄ oxidation by promoting O_2 transport to soils. Our results were further supported by a meta-analysis, showing that high-yielding rice cultivars strongly decrease CH₄ emissions from paddy soils with high organic C contents. Based on our results, increasing rice biomass by 10% could reduce annual CH₄ emissions from Chinese rice agriculture by 7.1%. Our findings suggest that modern rice breeding strategies for

*These authors contributed equally to this work.

high-yielding cultivars can substantially mitigate paddy CH₄ emission in China and other rice growing regions.

KEYWORDS

meta-analysis, methanogenesis, methanotrophy, roots, soil carbon

1 | INTRODUCTION

Rice (*Oryza sativa* L.) is a staple food for more than half of the people in the world, and global demand for rice is projected to increase from 644 million tons in 2007 to a projected 827 million tons in 2050 (Alexandratos & Bruinsma, 2012). However, rice production is a major source of the potent greenhouse gas methane (CH₄); about 11% of anthropogenic CH₄ emissions come from rice paddies (IPCC, 2013), and among the major cereals, rice has the highest global warming potential (GWP) due to high CH₄ emissions (Linquist, van Groenigen, Adviento Borbe, Pittelkow, & van Kessel, 2012). Therefore, sustainable intensification of rice cropping systems requires increasing yields while reducing CH₄ emissions (Chen et al., 2014; van Groenigen, van Kessel, & Hungate, 2013; Linquist et al., 2012).

Global rice production can be increased through improving yield potential of rice cultivars; the introduction of high-yielding rice cultivars accounts for almost 50% of the recent yield growth in developing countries (Evenson & Gollin, 2003; Peng, Khush, Virk, Tang, & Zou, 2008). Until the beginning of this century, breeding strategies to improve rice yield were mainly focused on increasing harvest index (Hay, 1995; Richards, 2000). This approach may lower CH₄ emissions, as an increase in harvest index with constant plant biomass can decrease the production of root exudates that fuel CH₄ production (Su et al., 2015; Van Der Gon et al., 2002). However, the current harvest index of high-yielding rice cultivars is about 0.55, approaching the theoretical upper limit of 0.65 (Hay, 1995; Peng et al., 2008). Therefore, more recent breeding strategies for increasing yields focus on enhancing biomass while maintaining the current harvest index (Cheng et al., 2007; Peng et al., 2008; Richards, 2000; Yuan, 2015).

These latter breeding strategies could stimulate CH₄ emissions, because recent photosynthate of rice plants can be a major substrate for CH₄ production: with higher biomass production, more substrate could fuel higher CH₄ emission rates (Huang, Sass, & Fisher, 1997; Watanabe, Takeda, & Kimura, 1999). The microorganisms that produce CH₄, methanogenic archaea, also use substrates that are derived from native soil organic carbon (C) (Conrad, 2007; Watanabe et al., 1999), suggesting that the effect of rice cultivars on CH₄ emissions depends on soil C content. Thus, to study the effects of highyielding cultivars on CH₄ emissions and their possible interaction with soil C availability, we conducted three independent but complementary experiments. (i) We used 33 rice cultivars to quantify the relationship between plant production and CH₄ emission in two otherwise similar paddy soils with different labile soil C contents, (ii) we determined the effect of a high-yielding cultivar on CH₄ emissions in a realistic field setting, and (iii) using the same soils and cultivars as in experiment 2, we grew rice in microcosms and measured CH_4 emissions with and without wheat straw incorporation. Finally, to test the generality of our findings, we conducted a metaanalysis of studies that quantified the effect of high-yielding rice cultivars on CH_4 emissions.

2 | MATERIALS AND METHODS

2.1 | Experiment 1

In this pot experiment, we quantified the relationship between plant production and CH4 emission in two otherwise similar paddy soils with different labile soil C contents. The experiment was conducted under open field conditions at Pailou experimental station, Nanjing Agricultural University, Nanjing City (118.8°E, 32.1°N), China. Thirty-three rice cultivars approved and released since 2001 in China (Table 1) were tested. Both soils in this experiment were collected from the plow layer of the paddy fields at Jiangpu Farm of Nanjing Agricultural University, Nanjing City. The low C soil was stored outdoors for 3 years before being used; soil labile C content was low because most of the plant residues and other labile C in the soil had been oxidized or mineralized. The soil with a high soil labile C content was collected 5 days before the experiment. Soil labile C content was measured by the KMnO₄ oxidation method (Blair, Lefroy, & Lisle, 1995). Soil properties are reported in Table 1.

Plastic pots (height, 25 cm; diameter, 24 cm) were filled with 7.0 kg of soil that was sieved (6 mm mesh size) to remove stones. Fifteen pots were prepared for each cultivar with each soil. Three pots were used for measuring CH₄ emission, and the other pots for measuring rice productivity traits. Three rice seedlings (28 days old) were transplanted into each pot. Nitrogen was applied as urea, P as calcium superphosphate, and K as potassium chloride in each pot as basal dressing at 165, 88, and 110 kg ha⁻¹, respectively. Side-dressing N fertilizer was added at a rate equivalent at 99 kg ha⁻¹ at the tillering stage. During the rice growth period, 2–3 cm water layer overlying the soil surface was maintained.

2.2 Experiment 2

In this field experiment, we determined the effect of a high-yielding cultivar on CH_4 emissions in a realistic setting. We planted rice seedlings in two adjacent fields at the Jiangpu Farm: one previously fallow field (we will refer to this treatment as "fallow" from now on) with low C content, and one paddy field with high C content. Soil properties are reported in Table 1. We used two cultivars that were

TA	BLE	1	Main	properties c	of the	tested	soils	and	rice	cultivars	used in	our	study
----	-----	---	------	--------------	--------	--------	-------	-----	------	-----------	---------	-----	-------

	Experiment 1	Experiments 2 and 3		
	Paddy soil	Dried soil	Paddy soil	Fallow soil
Soil organic C (g kg ⁻¹)	17.8	17.5	23.2	12.0
Soil labile C (g kg^{-1})	3.6	1.4	6.5	1.0
Total N (g kg ⁻¹)	2.1	2.0	2.3	1.5
Total P (g kg ⁻¹)	0.6	0.6	0.9	0.7
Total K (g kg ⁻¹)	13.8	14.0	8.2	11.0
Alkaline hydrolysis N (mg kg^{-1})	96.8	94.1	85.5	86.1
Available P (mg kg^{-1})	28.1	16.6	20.9	22.5
Available K (mg kg^{-1})	244.5	165.0	206.1	138.3
Soil pH	6.8	6.7	6.5	6.9
Rice cultivars	Eryou 084, Fengliangyouxiang 1, Fengyuan 299, Guizhannong, Guoda Hezhanmei, Huaidao 9, Huailiangyou 527, Huiliangyou 6, Jijing 88, Liaoxing 1, Liaoyou 1052, Liaoyou 5218, Longdao 5, Nei2you 6, Nir Ningjing 3, Peizafengtai, Qianchonglang 2, Shengnong 016, Shengnor Shengnong 9816, Wuyou 308, Wuyunjing 24, Yangjing 4038,Xindao Xinliangyou 6, Xinliangyou 638,Yliangyou 1, Yliangyou 302, Yanglian Yuxiangyouzhan, Zhongzeyou 1			

both commonly grown at the experimental site and differed strongly in biomass and yield: the high-yielding Yangdao 6 (HY) and the lowyielding Ningjing 1 (LY). The field experiment was conducted in two adjacent fields with six replicates (3 m \times 4 m in plot size) for each of the soil \times cultivar treatment combination. As a basis for comparison, we also included unplanted plots in our experimental design. The paddy field was in a continuous wheat–rice rotation with adequate plant residues and high labile C content, whereas the fallow field had been fallow for 6 years prior to the experiment. Few weeds grew in the fallow field and were removed before rice planting.

Rice seedlings were transplanted at a hill spacing of 0.25 m \times 0.20 m on 30 June 2014. Nitrogen fertilizer (urea) was applied at 225 kg N ha⁻¹, of which 30% was applied before planting, another 30% at tillering, and the remaining 40% at panicle initiation. Phosphorus fertilizer (calcium superphosphate) and K (potassium chloride) were applied as the basal fertilizer at the same rate of 65 kg ha⁻¹. A water layer was kept 4–5 cm above the soil surface during the pre-anthesis period, while alternate wetting and drying irrigation was applied during the postanthesis period.

2.3 Experiment 3A

In this pot experiment, we used the same soils and cultivars as in field experiment 2. Soils were collected from each field and sieved (6 mm mesh size) to remove stones. Plastic pots (height, 25 cm; diameter, 24 cm) were filled with 7 kg of soil. A nylon mesh bag (diameter, 8 cm; height, 10 cm; mesh size, 37 μ m) was placed in the center of each pot to create two soil compartments, that is, the central rooted compartment and the outside nonrooted compartment (Ma, Qiu, & Lu, 2010). Twenty-five pots were prepared for each cultivar in each soil. Five pots were used for CH₄ emission

measurements, and the remaining pots were used for measuring plant traits and soil properties. Two healthy rice seedlings were planted in the root bag. Other management practices were similar as described in experiment 1.

2.4 | Experiment 3B

Using the same experimental approach in Experiment 3A, we also measured CH_4 emissions from fallow soil with and without wheat straw incorporation for both the HY and LY cultivars. Wheat straw incorporation is a widely applied management practice in rice agriculture (Singh, Shan, Johnson-Beebout, Singh, & Buresh, 2008) that strongly increases the amount of soil labile C (Liu, Lu, Cui, Li, & Fang, 2014). Before the experiment began, fresh wheat straw was chopped and ground into 5–10 mm segments that were incorporated into the soil in each pot at a rate equivalent to 6 t ha⁻¹. A water layer of 4–5 cm was kept during the pre-anthesis period, while alternate wetting and drying irrigation was applied during the postanthesis period.

2.5 Sampling and measurement methods

Methane emissions in all experiments were measured using the static closed chamber method (Zou, Huang, Jiang, Zheng, & Sass, 2005) at 7-day intervals. Methane concentrations were measured by a gas chromatograph (7890A, Agilent Technologies Inc., USA) equipped with a flame ionization detector.

Dissolved organic C (DOC), root biomass and porosity, and soil methanogenic and methanotrophic gene abundances in experiment 3 were measured on the 55th (Part A) and 45th day (Part B) after transplanting, when CH_4 emissions were relatively high and

significantly different between the two cultivars. Soil pore water was collected from the root bag compartments using Rhizonsamplers (SMS, Eijkelkamp, Netherlands). About 2-mL soil solution was extracted using a 40-mL vacuum vial to flush and purge the sampler before sampling, and about 20 mL of soil solution was drawn into another vial. All the sampling vials were equilibrated by filling them with pure N₂ gas and 5 mL gas of the headspace was analyzed for CH₄ (Krüger, Frenzel, & Conrad, 2001). The solutions were passed through 0.45 μ m membrane filter and analyzed for DOC by a TOC analyzer (multi N/C UV, Analytik Jena AG, Germany).

Fresh soil samples were collected from the rooted compartment. Soil DNA was extracted from 0.25 g soil using a Power Soil DNA Isolation Kit (MoBio, USA). The copy numbers of mcrA genes, which represent the abundances of methanogenic archaea in soil, were quantified using the primer pair mcrAf/mcrAr (Luton, Wayne, Sharp, & Riley, 2002). Two forward primers of MB10 γ and MB9 α and their common reverse primer 533r were used to quantify the 16S rRNA gene copy numbers of the type I and type II methanotrophs, respectively (Henckel, Friedrich, & Conrad, 1999). The quantitative real-time PCR was performed using a Mastercycler ep realplex instrument (Eppendorf, Hamburg, Germany). After sampling the soil, roots were washed with tap water. Rice root porosity (% gas volume/root volume) was measured by the pycnometer method (Jensen, Luxmoore, Van Gundy, & Stolzy, 1969). Aboveground biomass and grain yield were measured at harvest. Rice plants were oven-dried at 105°C for 30 min followed by drying at 70°C to achieve a constant weight.

2.6 Statistical analysis

Correlations between rice plant traits (e.g., root biomass, aboveground biomass, and grain yield) and total seasonal CH_4 emission were analyzed in experiment 1. We also analyzed the correlation between the relative aboveground biomass and relative CH_4 emissions. The relative aboveground biomass and CH_4 emissions were calculated (*R*):

$$R = xt/xc$$
,

where *xt and xc* are the values of the variables (biomass and CH_4 emissions) for a cultivar and the lowest values in each soil, respectively. Analysis of variance (two-way ANOVA) and independent sample *t*-test for a given soil were performed in experiments 2 and 3. All analyses were performed with the statistical package SPSS 18.0. Differences between cultivars were considered significant at p < .05.

2.7 | Meta-analysis

We conducted a literature survey of peer-reviewed papers related to rice cultivars and CH_4 emission. Peer-reviewed papers published both in English and in Chinese before June 2016 were collected from the Web of Science and the China National Knowledge Infrastructure. We collated studies that met the following criteria:

1. soil organic C, rice biomass at harvest, and CH₄ emissions were reported simultaneously,

-Global Change Biology

- 2. CH₄ fluxes had to be measured for an entire rice growth period,
- **3.** if only two cultivars were used in an experiment, the differences in biomass between the two cultivars had to be at least 5%, and
- rice was grown in paddy soils (i.e., studies on fallow soils were excluded).

In total, we found 18 published papers including 93 observations from 21 sites (Table 2, Data S1 and S2). For each experiment in our dataset, the rice cultivar with the lowest biomass was taken as the control. We tabulate yield data if they were available, but this was not a prerequisite for inclusion of the experiment in our dataset. We included separate observations of rice cultivar effects from a single study site under different experimental treatments (i.e., in multifactorial studies). Observations from different years within the same experiment were also included as separate observations. For each experiment in the dataset, the rice cultivar with the lowest biomass was taken as the control treatment. We quantified the effects of cultivars with high biomass by calculating the natural logarithm of the response ratio (R): ln(R) = ln (xt/xc), where xt and xc are the values of the variables (biomass, yield, HI, or CH₄ emissions) for a cultivar with high biomass and for the control cultivar, respectively (Hedges, Gurevitch, & Curtis, 1999). In addition to In(R), we also used the absolute change in CH_4 emission (ΔCH_4) as effect size to assess the effect of rice cultivars with high biomass on CH₄ emission:

$$\Delta CH_4 = T - C,$$

where T and C are the cumulative CH₄ emissions during the growing season of rice cultivars with high biomass and of the control, respectively. Only data collected from field experiments were used in this Δ CH₄ analysis.

Three outliers of ln (R_{CH4}) with the largest absolute values (-1.02, -1.03, and 0.90) were identified by the descriptive statistics explore of the statistical package SPSS 18.0. These three observations and the corresponding observations for ln ($R_{biomass}$), ln (R_{yield}), ln (R_{HI}), and ΔCH_4 were excluded from further analysis. Because some studies did not report yield, the number of observations for biomass, yield, and CH_4 was not equal. In general, meta-analyses assume data independence. This assumption was violated by including more than one observation from a single study, when multiple cultivars within the same study shared the same control treatment. To examine the influence of nonindependence, we averaged the effect sizes of different cultivars from the same study in order to make sure that only one comparison was used (Data S2).

We used MetaWin 2.1 (Rosenberg, Adams, & Gurevitch, 2000) to generate mean effect sizes and 95% bootstrapped confidence intervals (95% CIs) (4,999 iterations). Because standard deviation values were not reported for most of the observations, we performed our analysis on unweighted effect sizes and on effect sizes that were weighted by replication (Hungate et al., 2009). To compare the differences in effect sizes among soil organic C, soil organic C content was divided into three categories: ≤ 8 g kg⁻¹, 8–12 g kg⁻¹, and >12.0 g kg⁻¹.

The mean effect sizes for experimental classes were considered to be significantly different from each other if their 95% CIs did not

 TABLE 2
 Overview of the rice cultivar studies included in our meta-analysis

Site	Country	SOC (g kg ⁻¹)	No of rice cultivars	n	Experimental condition	Mean CH ₄ effect (%)	Mean yield effect (%)	Reference
Aichi	Japan	9.8	3	2	Pot	12.1	NA	Watanabe, Yamada, and Kimura (2001)
Assam	India	8.0	2	10	Field	7.8	NA	Gogoi, Baruah, Gogoi, and Gupta (2005)
Assam	India	6.0	2	10	Field	16.1	NA	Gogoi et al. (2005)
Beijing	China	9.9	4	4	Field	19.8	58.5	Wang et al. (2000)
Beijing	China	10.0	3	4	Field	123.9	-11.0	Xu, Wang, Li, and Wang (1999)
Cuttack	India	6.6	2	3	Field	-1.8	32.6	Datta, Nayak, Sinhababu, and Adhya (2009)
Cuttack	India	7.6	10	3	Field	-2.0	66.4	Satpathy et al. (1998)
Danyang	China	19.6	10	3	Field	-22.0	8.5	Zhang et al. (2015)
Hangzhou	China	22.4	6	3	Field	-10.4	4.3	Lu, Chen, et al. (2000)
Java	Indonesia	4.8	2	3	Field	11.6	5.6	Setyanto, Makarim, Fagi, Wassmann, and Buendia (2000)
Jiangdu	China	15.0	2	4	Field	-11.8	-3.3	Tang, Liu, Zhu, and Kobayashi (2015)
Jinxian	China	25.0	9	3	Field	-10.3	11.4	Zhang et al. (2015)
Laguna	Philippines	12.0	5	4	Field	-25.0	NA	Wassmann et al. (2000)
Nanjing	China	17.8	2	3	Pot	-26.0	35.0	Wang et al. (2013)
New Delhi	India	4.5	6	3	Field	42.1	6.3	Mitra, Jain, Kumar, Bandyopadhyay, and Kalra (1999)
New Delhi	Indian	4.1	3	NA	Field	6.0	14.5	Jain et al. (2000)
Sacheon	Korea	9.8	8	3	Field	-5.8	-1.2	Gutierrez, Kim, and Kim (2013)
Shenyang	China	33.7	12	3	Field	-32.7	25.4	Zhang et al. (2015)
Tokyo	Japan	36.3	2	3	Field	-37.3	47.6	Win et al. (2016)
Tsukuba	Japan	7.5	4	3	GC	36.6	35.8	Lou et al. (2008)
Varanasi	India	7.2	3	3	Field	-10.5	5.8	Singh, Singh, and Kashyap (1999)

NA, not reported; GC, growth chamber.

overlap and were significantly different from zero if the 95% CI did not overlap with zero. We used randomization tests included in MetaWin to test for significant differences between study categories. To ease interpretation, the results of this meta-analysis on In (*R*) were back-transformed and reported as percentage changes ((*R* – 1) × 100). Results using the different weighting functions were qualitatively similar (Table S1). In the main report, we provide results of the analyses on effect sizes that were weighted by replication.

2.8 | Extrapolation

To scale up our results, we first determined which experimental conditions were most representative of realistic rice paddy systems. As most rice cropping systems and paddy soil types in the world can be found in China, we took China as a case for assessing the impact of rice cultivar on paddy CH₄ emissions. Based on China's second state soil survey completed in the early 1980s, the arithmetic mean organic C content in the top 15 cm paddy soils was 16.5 g kg⁻¹ (See Figure S1), and the mean weighted by area was 14.2 g kg⁻¹ (Xie et al., 2007). The percentages of the observations with ≤ 8 g kg⁻¹, 8–12 g kg⁻¹, and >12.0 g kg⁻¹ organic C content to the total observations are 2.7%, 16.1%, and 81.2%, respectively.

Based on the data from the second state soil survey in China (Figure S1) and the meta-analysis, we estimated the effect of increasing biomass on paddy CH_4 emission in China (E):

$E = \Sigma(\mathsf{EC}_i/\mathsf{EB}_i \times W_i),$

where EC_i is the mean effect size of high biomass rice cultivars on CH₄ emissions (%) in the *i*th soil in the meta-analysis, EB_i is the mean effect size of high biomass rice cultivars on biomass (%) in the *i*th soil in the meta-analysis, and W_i is the fraction of the area for the *i*th soil to total paddy soil area. We estimated W_i as the ratio of the number of observations in *i*th soil from the soil survey to the number of total observations from the soil survey.

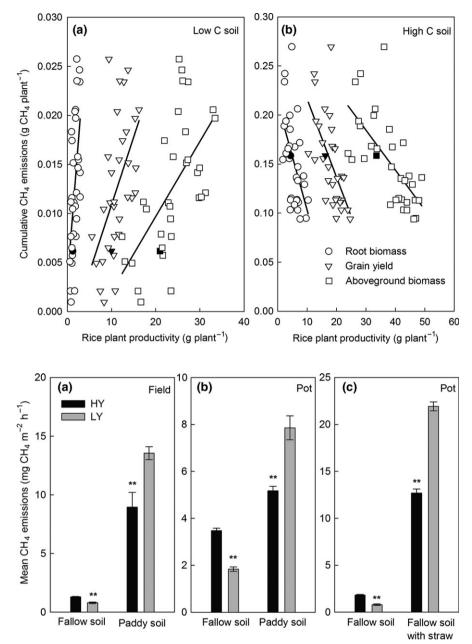
3 | RESULTS

3.1 CH₄ fluxes

As expected, we found in experiment 1 that CH_4 emissions were higher in the soil with high labile C content (Figure 1). In the soil low in labile C, plant productivity was positively correlated with seasonal cumulative CH_4 emissions (Figure 1a). However, we found the opposite relationship for the soil high in labile C (Figure 1b): as the productivity and yield of the cultivar increased, cumulative CH_4 FIGURE 1 Relationships between plant productivity traits (i.e., root biomass, aboveground biomass, and yield) and seasonal cumulative CH₄ emissions across 33 rice cultivars. (a) Soil CH₄ emissions vs. plant productivity in a soil with low labile C content. Cumulative CH₄ emissions were positively correlated with root biomass $(r^2 = .34)$, grain yield $(r^2 = .29)$, and aboveground biomass ($r^2 = .38$); (b) soil CH₄ emissions vs. plant productivity in a soil with high labile C content. Cumulative CH₄ emissions were negatively correlated with root biomass ($r^2 = .30$), grain yield $(r^2 = .39)$, and above ground biomass $(r^2 = .46)$. All correlations were significant at p < .01. The results for cultivar Ninjing 1 (LY in experiments 2 and 3) are indicated by black symbols

FIGURE 2 CH₄ emissions from a highyielding (HY) and a low-yielding (LY) rice cultivar, as affected by soil C contents. (a) CH₄ emissions from a fallow soil (low soil C content) and a paddy soil (high soil C content) under field conditions. (b) CH₄ emissions from a fallow soil and a paddy soil under pot conditions. (c) CH₄ emissions from fallow soil with and without straw incorporation under pot conditions. Error bars represent standard error (n = 6 for the field experiment, n = 5for the pot experiment). ** indicates significant difference between cultivars at p < .01





emissions declined. For every 10% increase in rice above ground biomass, CH_4 emissions declined by 10.3% (Figure S2).

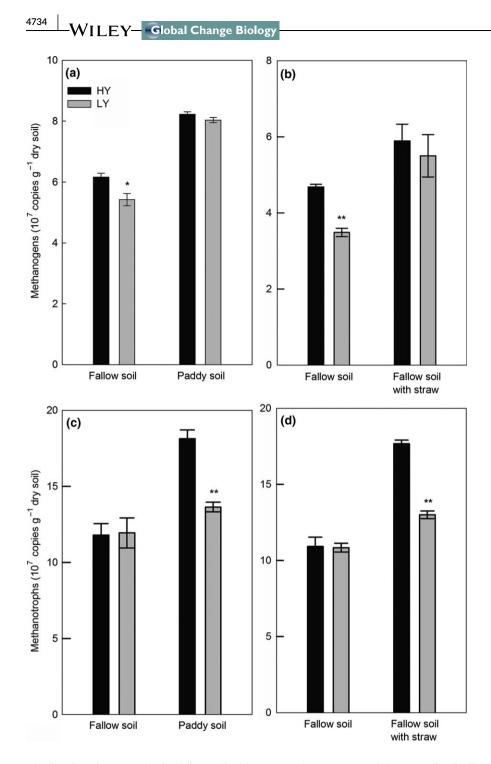
In experiment 2, we found that in the fallow field, CH₄ emissions were 0.5 mg m⁻² hr⁻¹ higher for the high-yielding cultivar compared to the low-yielding cultivar (Figures 2a and S3). However, in the paddy field, the opposite pattern occurred, and the high-yielding cultivar reduced CH₄ emissions by 4.6 mg m⁻² hr⁻¹ compared to the low-yielding cultivar (Figures 2a and S3).

Experiment 3A confirmed that the cultivars similarly affected CH₄ emissions in the microcosms as they did under field conditions, with HY increasing CH₄ emissions in the fallow soil, but reducing them in the paddy soil (Figures 2b and S4). The results of experiment 3B indicate that in the fallow soil without wheat straw incorporation, CH₄ emissions for the high-yielding cultivar were 1.0 mg m^{-2} hr⁻¹ higher compared to the low-yielding cultivar (Figures 2c

and S5). With straw incorporation, however, the pattern reversed: CH₄ emissions for the high-yielding cultivar were 9.2 mg m⁻² hr⁻¹ lower than for the low-yielding cultivar (Figures 2c and S5). These results strongly suggest that the difference in the effect of high-yielding cultivars on CH₄ emissions between fallow and paddy soils in experiments 2 and 3A are due to differences in labile soil C. Taken together, these three experiments provide conclusive evidence that high-yielding cultivars slightly increase CH₄ emissions in low C soils, but greatly reduce CH₄ emissions in high C soils.

3.2 | Soil properties and plant traits

In experiment 3A, we found that the high-yielding cultivar only stimulated methanogens in the fallow soil (Figure 3a), not in the paddy soil. Similarly, in experiment 3B, the high-yielding cultivar only



JIANG ET AL.

FIGURE 3 Quantification of methanogens and methanotrophs under a high-yielding (HY) and a low-yielding (LY) rice cultivar, as affected by soil C contents. (a) Quantification of methanogens in a fallow soil (low soil C content) and a paddy soil (high soil C content). (b) Quantification of methanogens in a fallow soil with and without straw incorporation. (c) Quantification of methanotrophs in a fallow soil and a paddy soil. (d) Quantification of methanotrophs in a fallow soil with and without straw incorporation. Error bars represent standard errors (n = 5). * and ** indicate significant differences between cultivars at p < .05 and 0.01, respectively

stimulated methanogens in the fallow soil without straw incorporation (Figure 3b). By contrast, soil methanotrophs were significantly more abundant in the presence of the high-yielding cultivar than for the low-yielding rice cultivar in the paddy soil and in the fallow soil with straw incorporation (Figure 3c,d). In other words, in the high C soils, the high-yielding rice cultivar enhanced the abundance of microorganisms that consume CH_4 .

In experiment 3A, root biomass and DOC values were significantly higher for HY than for LY in both the fallow soil and the paddy soil (Table 3). Similar results were found in the experiment 3B, although straw addition reduced root biomass for both rice cultivars. These results suggest that the high-yielding cultivar enhanced C input to all soils. The root porosity of HY was significantly higher compared to LY in both soils in experiment 3A (Table 3). Similarly, in experiment 3B, root porosity was significantly higher for HY than for LY in both the fallow soil and the fallow soil with straw. Straw addition significantly reduced root porosity (P < .01). The yield of Yangdao 6 was between 37.2 and 91.8% higher than for Ninjing 1 in experiment 3 In comparison, the yield of the highest yielding cultivar in experiment 1 was 62.7% and 51.9% higher than that of Ninjing 1 for the low and high soil C soil, respectively (Figure 1). Thus, even though Yangdao 6 was not included in experiment 1, its yield increase relative to Ninjing 1 is comparable to that of other high-yielding cultivars included in our study.

TABLE 3 Plant traits, dissolved organic C and CH₄ in soil pore water, and Types I and II methanotrophs for a high-yielding (HY) and a low-yielding (LY) rice cultivar in experiment 3

	Fallow soil		Paddy soil		
Experiment 3A	HY	LY	HY	LY	
Root biomass (g plant $^{-1}$)	$5.6 \pm 0.2^{**}$	3.6 ± 0.1	$\textbf{7.1}\pm\textbf{0.9}^{*}$	4.2 ± 0.3	
Root porosity (%)	$\textbf{39.6} \pm \textbf{2.7}^{*}$	33.3 ± 1.1	$43.4\pm0.7^*$	$\textbf{37.7} \pm \textbf{1.5}$	
Dissolved organic C (mg L^{-1})	82.0 \pm 4.2**	68.5 ± 1.7	$132.3\pm3.7^*$	111.6 \pm 3.4	
Type I methanotrophs copies (10^7 copies g^{-1} dry soil)	4.7 ± 0.4	5.1 ± 0.6	$7.9\pm0.3^*$	6.6 ± 0.2	
Type II methanotrophs (10^7 copies g^{-1} dry soil)	$\textbf{6.9}\pm\textbf{0.4}$	$\textbf{6.8}\pm\textbf{0.6}$	$10.2\pm0.4^*$	7.0 ± 0.2	
Aboveground biomass (g plant ⁻¹)	$40.2\pm1.6^{**}$	$\textbf{26.4} \pm \textbf{1.6}$	$55.8\pm2.0^{**}$	41.5 ± 1.8	
Grain yield (g $plant^{-1}$)	$\textbf{21.1} \pm \textbf{1.0}^{**}$	11.0 ± 0.8	$27.2 \pm 1.8^{**}$	18.9 ± 0.7	
	Fallow soil without	t straw	Fallow soil with straw		
Experiment 3B	HY	LY	HY	LY	
Root biomass (g $plant^{-1}$)	$4.0\pm0.4^*$	2.5 ± 0.3	$\textbf{3.3}\pm\textbf{0.2^{**}}$	2.0 ± 0.1	
Root porosity (%)	$\textbf{36.7} \pm \textbf{2.8}^{*}$	28.5 ± 0.7	$\textbf{23.1}\pm\textbf{0.1}^{*}$	17.9 ± 0.5	
Dissolved organic C (mg L^{-1})	74.5 \pm 1.5*	63.9 ± 0.6	123.1 \pm 2.4**	101.0 \pm 3.1	
CH ₄ in soil pore water (p.p.m.v)	$193.3 \pm 15.4^{*}$	$\textbf{87.6} \pm \textbf{10.5}$	1553.9 \pm 31.6*	$\textbf{3397.2} \pm \textbf{521.5}$	
Type I methanotrophs copies (10^7 copies g ⁻¹ dry soil)	$\textbf{4.1}\pm\textbf{0.1}$	4.2 ± 0.2	$\textbf{6.2}\pm\textbf{0.8}^{*}$	4.7 ± 0.2	
Type II methanotrophs (10^7 copies g^{-1} dry soil)	$\textbf{6.8}\pm\textbf{0.6}$	$\textbf{6.7}\pm\textbf{0.4}$	11.45 \pm 0.9*	8.3 ± 0.4	
Aboveground biomass (g plant ⁻¹)	$\textbf{38.6} \pm \textbf{0.7}^{**}$	28.1 ± 0.7	$35.1 \pm 1.5^{**}$	$\textbf{25.1}\pm\textbf{0.3}$	
Grain yield (g $plant^{-1}$)	19.9 \pm 0.4**	14.5 ± 0.8	$17.9 \pm 0.7^{**}$	13.0 ± 0.4	

Mean \pm standard error (n = 5).

* and ** indicate significant differences between cultivars at p < .05 and .01, respectively.

3.3 | Meta-analysis and extrapolation

Our meta-analysis confirmed that on average, rice cultivars with high biomass significantly increased CH₄ emissions from lower organic C soils ($\leq 8 \text{ g kg}^{-1}$), but significantly reduced CH₄ emissions from higher organic C soils (>12 g kg⁻¹) (Figure 4). High biomass rice cultivars increased yields in all soil organic C classes to a similar extent (Table S1). The average increase in biomass for studies included in our meta-analysis was 29.8% and 25.6% in the low C soil and high C soil, respectively (Table S1). The meta-analysis of independent data showed the same trends as the analysis on nonindependent data (Table S1), suggesting the robustness of our results.

Based on the soil survey and our meta-analysis, we estimated the effect of high-yielding cultivar breeding strategy on Chinese paddy CH₄ emission by calculating an area weighted effect size. Accounting for the percentage of Chinese rice paddies with $\leq 8 \text{ g kg}^{-1}$, $8-12 \text{ g kg}^{-1}$, and $>12.0 \text{ g kg}^{-1}$ organic C contents, we estimated the effect per unit biomass enhancement on CH₄ emissions to be -0.71. In other words, increasing plant biomass by 10% can reduce annual CH₄ emission from Chinese rice agriculture by 7.1%.

4 DISCUSSION

All our experiments and our meta-analysis show that high-yielding cultivars slightly increase CH_4 emissions in low C soils, but greatly reduce CH_4 emissions in high C soils. Why does the effect of

high-yielding cultivars on CH_4 emissions depend on soil C availability? The production of CH_4 is primarily determined by substrate availability (Conrad, 2007), which was enhanced by the high-yielding cultivar, as indicated by both higher root biomass and higher dissolved organic C content in soil pore water of the high-yielding rice cultivar in all the soils used in our experiments. This reflects the higher root productivity of the high-yielding cultivar, providing increased substrate availability for CH_4 production through root exudates (Huang et al., 1997). Still, net CH_4 emissions from rice paddies are determined by the balance between the activities of methanogenic archaea, the microorganisms that produce CH_4 , and methanotrophic bacteria, the microorganisms that consume CH_4 (Conrad, 2007). Changes in the activities of either microbial group could explain the decline in net emissions observed with the higheryielding cultivars on high C soils.

Methane oxidation and methanotrophic growth are controlled by CH_4 and O_2 availability (Conrad, 2007; Hanson & Hanson, 1996). We propose that the higher root biomass and root porosity of the high-yielding cultivar (Table 3) facilitated O_2 transport into the rhizosphere, stimulating CH_4 oxidation (Ma et al., 2010). This mechanism is particularly important in high C soils, where O_2 is more likely to be limiting (Ma et al., 2010). By contrast, in the fallow soil without straw incorporation, methanotrophic growth was likely limited by low CH_4 availability, especially for the Type II methanotrophs (Conrad, 2007; Hanson & Hanson, 1996). Indeed, CH_4 oxidation in paddy soils only occurs at CH_4 concentrations \geq 500 p.p.m.v. (Cai, Zheng, Bodelier, Conrad, & Jia, 2016), far higher than what was found in

-WILEY- Global Change Biology

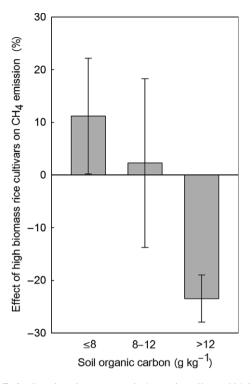


FIGURE 4 Results of a meta-analysis on the effect of highbiomass rice cultivars on CH₄ emissions under different soil organic C contents. Results are based on 33, 25, and 35 observations for the soil organic C \leq 8 g kg⁻¹, 8–12 g kg⁻¹, and >12.0 g kg⁻¹ class, respectively. Error bars indicate 95% confidence intervals. The effect of high-yielding cultivars on CH₄ emissions differed significantly between experimental classes (*p* = .0002)

the fallow soil in experiment 3B. Thus, our results suggest that rice cultivars affect net CH_4 emissions by altering the availabilities of resources that affect microorganisms that both produce and consume CH_4 , and that the soil context determines the direction of the effect: High-yielding rice cultivars promote CH_4 production and emissions by increasing C substrate availability for methanogens when soil C content is low, but facilitate CH_4 oxidation by increasing O_2 transport and promoting methanotrophic organisms when soil C availability is high.

The generality of our findings was further confirmed by the results of our meta-analysis. We can only speculate about the mechanisms underlying the mitigation effect of high-yielding cultivars on CH₄ emissions in our meta-analysis. Indeed, high-yielding rice cultivars differ from low-yielding cultivars in many different ways that could potentially affect CH₄ emissions. For instance, compared to low-yielding cultivars, high-yielding cultivars have been shown to increase allocation to panicles (Jiang et al., 2016; Richards, 2000), and to differ in plant growth parameters (Gogoi, Baruah, & Gupta, 2008), root exudation (Lu, Wassmann, Neue, & Huang, 2000), and root oxidation activities (Zhang, Xue, Wang, Yang, & Zhang, 2009). However, our own data show that high-yielding cultivars increased root porosity, root biomass, and methanotrophic activity across multiple independent experiments. These data suggest that the effect of high-yielding cultivars on O₂ transport may be general, occurring under a wide range of

environmental conditions and explaining the pattern found across the experiments synthesized in the meta-analysis.

In our extrapolation, we estimated the effects of a further 10% increase in plant biomass. This represents a realistic scenario: Plant breeding efforts have increased the biomass of super rice cultivars in China by about 25% from 2000 to 2015 and are expected to increase a further 10% by 2020 (Peng et al., 2008; Yuan, 2015). In absolute terms, the reduction in the CH_4 emissions caused by rice cultivars with high yield in high organic C soils was an order of magnitude larger than the emission increment in the low organic C soils (Table S1). Moreover, organic C of China's paddy soils has increased by 7.5% from 1979–1982 to 2007–2008 (Yan, Cai, Wang, & Smith, 2011) and will likely continue to increase due to the increasingly common management practice of crop straw incorporation (Liu et al., 2014; Singh et al., 2008). Thus, our estimate of a 7.1% reduction in CH₄ emissions due to high-yielding cultivars is conservative, and the real effect may be larger.

Our findings suggest that by switching to high-yielding cultivars, CH₄ emissions from rice agriculture can be reduced substantially. Greenhouse gas emissions from rice paddies will likely be exacerbated because of rising levels of atmospheric CO₂ and climate change (van Groenigen, Osenberg, & Hungate, 2011; van Groenigen et al., 2013), further underlining the importance of mitigation measures. However, it is still unclear whether rice cultivar improvement interacts with other agronomic practices (e.g., irrigation, tillage, and fertilizer management) to influence CH₄ emissions. These interactions represent a knowledge gap that needs to be addressed to determine the effectiveness of adopting high-yielding cultivars to mitigate CH₄ emissions.

Two limitations of our study must be noted. First, our experiments lasted for one growing season. However, some of the effects of high-yielding cultivars on soil C input will only become apparent in long-term experiments, when biomass produced in one season contributes to soil C input in the next season. Indeed, numerous studies (e.g., Feng et al., 2013; our study) show that rice straw incorporation strongly stimulate CH_4 emissions; increased biomass and straw production with high-yielding cultivars would enhance these effects. On the other hand, increased straw input will increase soil C availability, and the mitigation effect of high-yielding cultivars on CH_4 emissions become more pronounced in high C soils. Clearly, long-term studies are needed to confirm whether the mitigation effects of high-yielding cultivars persist over time.

Second, the microbiological analyses in our study are all based on single measurements in time. Microbial communities are dynamic, so the microbiological data presented here should be viewed accordingly. The data support our hypothesis that high-yielding cultivars reduce CH₄ emissions by stimulating oxygen transport into the soil, but future studies should include a time series component to confirm whether effects of high-yielding rice cultivars on methanotrophs and methanogens persist throughout the growing season.

Maintaining food security in the face of population growth and climate change is one of great challenges facing mankind today (Alexandratos & Bruinsma, 2012). Food security can be enhanced through agricultural intensification, but measures that increase crop vields often increase greenhouse gas emissions too (Tilman, 1999). Here, we show that agricultural intensification can go hand in hand with greenhouse gas mitigation. Other mitigation practices advocated to curb CH₄ emissions from rice paddies include mid-season drainage, intermittent irrigation, no-till, and the use of alternative fertilizers (Hussain et al., 2015; Linguist et al., 2015; Zhao et al., 2016). However, these practices can result in yield losses (Pittelkow et al., 2015), are labor-intensive, and their applicability varies among rice cropping systems and countries (Bodelier, 2015). In contrast, rice cultivar improvement may be a win-win strategy, as it simultaneously decreases CH₄ emissions and increases grain yield. Although seeds of higher yielding cultivars will be more expensive, farmers benefit where an increase in grain yield exceeds extra cost and society benefits through the reduction in greenhouse gases. Considering the dominance of small households in most rice production areas (Zhang et al., 2016), the use of high-yielding cultivars may therefore be accepted sooner and implemented more efficiently than other mitigation practices. Along with other mitigation efforts, future policy measures aimed at reducing CH₄ emissions from rice cultivation should consider the use of high-yielding cultivars.

ACKNOWLEDGEMENTS

This work was supported by the National Key Research and Development Program China (2016YFD0300903, 2016YFD0300501, and 2015BAC02B02), Special Fund for Agro-scientific Research in the Public Interest (201503122), Central Public interest Scientific Institution Basal Research Fund of Institute of Crop Science, the Innovation Program of CAAS (Y2016PT12, Y2016XT01), and the China Scholarship Council.

REFERENCES

- Alexandratos, N, & Bruinsma, J (2012). World agriculture towards 2030/ 2050: the 2012 revision. Rome: FAO, ESA Working paper.
- Blair, G. J., Lefroy, R. D., & Lisle, L. (1995). Soil carbon fractions based on their degree of oxidation, and the development of a carbon management index for agricultural systems. *Crop Pasture Science*, 46, 1459–1466.
- Bodelier, P. L. (2015). Sustainability: Bypassing the methane cycle. Nature, 523, 534–535.
- Cai, Y., Zheng, Y., Bodelier, P. L., Conrad, R., & Jia, Z. (2016). Conventional methanotrophs are responsible for atmospheric methane oxidation in paddy soils. *Nature Communications*, 7, 11728.
- Chen, X., Cui, Z., Fan, M., Vitousek, P., Zhao, M., Ma, W., ... Zhang, F. (2014). Producing more grain with lower environmental costs. *Nature*, 514, 486–489.
- Cheng, S., Cao, L., Zhuang, J., Chen, S., Zhan, X., Fan, Y., ... Min, S. (2007). Super hybrid rice breeding in China: Achievements and prospects. *Journal of Integrative Plant Biology*, 49, 805–810.
- Conrad, R. (2007). Microbial ecology of methanogens and methanotrophs. Advances in Agronomy, 96, 1–63.
- Datta, A., Nayak, D. R., Sinhababu, D. P., & Adhya, T. K. (2009). Methane and nitrous oxide emissions from an integrated rainfed rice-fish farming system of Eastern India. Agriculture Ecosystems & Environment, 129, 228–237.
- Evenson, R. E., & Gollin, D. (2003). Assessing the impact of the Green Revolution, 1960 to 2000. Science, 300, 758–762.

Global Change Biology

- Feng, J., Chen, C., Zhang, Y., Song, Z., Deng, A., Zheng, C., & Zhang, W. (2013). Impacts of cropping practices on yield-scaled greenhouse gas emissions from rice fields in China: A meta-analysis. Agriculture, Ecosystems & Environment, 164, 220–228.
- Gogoi, N., Baruah, K. K., Gogoi, B., & Gupta, P. K. (2005). Methane emission characteristics and its relations with plant and soil parameters under irrigated rice ecosystem of northeast India. *Chemosphere*, 59, 1677–1684.
- Gogoi, N., Baruah, K. K., & Gupta, P. K. (2008). Selection of rice genotypes for lower methane emission. Agronomy for Sustainable Development, 28, 181–186.
- van Groenigen, K. J., Osenberg, C. W., & Hungate, B. A. (2011). Increased soil emissions of potent greenhouse gases under increased atmospheric CO₂. *Nature*, 475, 214–216.
- van Groenigen, K. J., van Kessel, C., & Hungate, B. A. (2013). Increased greenhouse-gas intensity of rice production under future atmospheric conditions. *Nature Climate Change*, 3, 288–291.
- Gutierrez, J., Kim, S. Y., & Kim, P. J. (2013). Effect of rice cultivar on CH₄ emissions and productivity in Korean paddy soil. *Field Crops Research*, 146, 16–24.
- Hanson, R. S., & Hanson, T. E. (1996). Methanotrophic bacteria. Microbiological Reviews, 60, 439–471.
- Hay, R. K. M. (1995). Harvest index: A review of its use in plant breeding and crop physiology. Annals of Applied Biology, 126, 197–216.
- Hedges, L. V., Gurevitch, J., & Curtis, P. S. (1999). The meta-analysis of response ratios in experimental ecology. *Ecology*, 80, 1150–1156.
- Henckel, T., Friedrich, M., & Conrad, R. (1999). Molecular analyses of the methane-oxidizing microbial community in rice field soil by targeting the genes of the 16S rRNA, particulate methane monooxygenase, and methanol dehydrogenase. *Applied Environmental Microbiology*, 65, 1980–1990.
- Huang, Y., Sass, R., & Fisher, F. (1997). Methane emission from Texas rice paddy soils. 2. Seasonal contribution of rice biomass production to CH₄ emission. *Global Change Biology*, 3, 491–500.
- Hungate, B. A., van Groenigen, K. J., Six, J., Jastrow, J. D., Luo, Y., de Graaff, M. A., ... Osenberg, C. W. (2009). Assessing the effect of elevated carbon dioxide on soil carbon: A comparison of four meta-analyses. *Global Change Biology*, 15, 2020–2034.
- Hussain, S., Peng, S., Fahad, S., Khaliq, A., Huang, J., Cui, K., & Nie, L. (2015). Rice management interventions to mitigate greenhouse gas emissions: A review. *Environmental Science and Pollution Research*, 22, 3342–3360.
- IPCC (2013). Climate change 2013: The physical science basis. In T. F. Stocker, et al. (eds.), Working group I contribution to the fifth assessment report of the intergovernmental panel on climate change (pp. 1535). Cambridge, UK, and New York, NY: Cambridge University Press.
- Jain, M. C., Kumar, S., Wassmann, R., Mitra, S., Singh, S. D., Singh, J. P., ... Gupta, S. (2000). Methane emissions from irrigated rice fields in northern India (New Delhi). *Nutrient Cycling in Agroecosystems*, 58, 75–83.
- Jensen, C. R., Luxmoore, R. J., Van Gundy, S. D., & Stolzy, L. H. (1969). Root air space measurements by a pycnometer method. Agronomy Journal, 61, 474–475.
- Jiang, Y., Tian, Y., Sun, Y., Zhang, Y., Hang, X., Deng, A., ... Zhang, W. (2016). Effect of rice panicle size on paddy field CH₄ emissions. *Biology and Fertility of Soils*, 52, 389–399.
- Krüger, M., Frenzel, P., & Conrad, R. (2001). Microbial processes influencing methane emission from rice fields. *Global Change Biology*, 7, 49– 63.
- Linquist, B. A., Anders, M. M., Adviento Borbe, M. A. A., Chaney, R. L., Nalley, L. L., da Rosa, E. F. F., & van Kessel, C. (2015). Reducing greenhouse gas emissions, water use, and grain arsenic levels in rice systems. *Global Change Biology*, 21, 407–417.
- Linquist, B. A., van Groenigen, K. J., Adviento Borbe, M. A., Pittelkow, C., & van Kessel, C. (2012). An agronomic assessment of greenhouse gas

VILEY— Global Change Biology

emissions from major cereal crops. Global Change Biology, 18, 194–209.

- Liu, C., Lu, M., Cui, J., Li, B., & Fang, C. (2014). Effects of straw carbon input on carbon dynamics in agricultural soils: A meta-analysis. *Global Change Biology*, 20, 1366–1381.
- Lou, Y., Inubushi, K., Mizuno, T., Hasegawa, T., Lin, Y. H., Sakai, H., ... Kobayashi, K. (2008). CH₄ emission with differences in atmospheric CO₂ enrichment and rice cultivars in a Japanese paddy soil. *Global Change Biology*, 14, 2678–2687.
- Lu, W. F., Chen, W., Duan, B. W., Guo, W. M., Lu, Y., Lantin, R. S., ... Neue, H. U. (2000). Methane emissions and mitigation options in irrigated rice fields in southeast China. *Nutrient Cycling in Agroecosystems*, 58, 65–73.
- Lu, Y., Wassmann, R., Neue, H. U., & Huang, C. (2000). Dynamics of dissolved organic carbon and methane emissions in a flooded rice soil. *Soil Science Society of America Journal*, 64, 2011–2017.
- Luton, P., Wayne, J., Sharp, R., & Riley, P. (2002). The mcrA gene as an alternative to 16S rRNA in the phylogenetic analysis of methanogen populations in landfill. *Microbiology*, 148, 3521–3530.
- Ma, K., Qiu, Q., & Lu, Y. (2010). Microbial mechanism for rice variety control on methane emission from rice field soil. *Global Change Biol*ogy, 16, 3085–3095.
- Mitra, S., Jain, M. C., Kumar, S., Bandyopadhyay, S. K., & Kalra, N. (1999). Effect of rice cultivars on methane emission. Agriculture Ecosystems & Environment, 73, 177–183.
- Peng, S., Khush, G. S., Virk, P., Tang, Q., & Zou, Y. (2008). Progress in ideotype breeding to increase rice yield potential. *Field Crops Research*, 108, 32–38.
- Pittelkow, C. M., Liang, X., Linquist, B. A., van Groenigen, K. J., Lee, J., Lundy, M. E., ... van Kessel, C. (2015). Productivity limits and potentials of the principles of conservation agriculture. *Nature*, *517*, 365–368.
- Richards, R. A. (2000). Selectable traits to increase crop photosynthesis and yield of grain crops. Journal of Experimental Botany, 51, 447–458.
- Rosenberg, M.S., Adams, D.C., & Gurevitch, J. (2000). MetaWin: Statistical software for meta-analysis (Sinauer, Sunderland, MA), version 2.
- Satpathy, S. N., Mishra, S., Adhya, T. K., Ramakrishnan, B., Rao, V. R., & Sethunathan, N. (1998). Cultivar variation in methane efflux from tropical rice. *Plant and Soil*, 202, 223–229.
- Setyanto, P., Makarim, A. K., Fagi, A. M., Wassmann, R., & Buendia, L. V. (2000). Crop management affecting methane emissions from irrigated and rainfed rice in Central Java (Indonesia). *Nutrient Cycling in Agroecosystems*, 58, 85–93.
- Singh, B., Shan, Y. H., Johnson-Beebout, S. E., Singh, Y., & Buresh, R. J. (2008). Crop residue management for lowland rice-based cropping systems in Asia. Advances in Agronomy, 98, 117–199.
- Singh, S., Singh, J. S., & Kashyap, A. K. (1999). Methane flux from irrigated rice fields in relation to crop growth and N-fertilization. *Soil Biology and Biochemistry*, 31, 1219–1228.
- Su, J., Hu, C., Yan, X., Jin, Y., Chen, Z., Guan, Q., ... Sun, C. (2015). Expression of barley SUSIBA2 transcription factor yields high-starch low-methane rice. *Nature*, 523, 602–606.
- Tang, H., Liu, G., Zhu, J., & Kobayashi, K. (2015). Effects of elevated ozone concentration on CH4 and N2O emission from paddy soil under fully open-air field conditions. *Global Change Biology*, 21, 1727–1736.
- Tilman, D. (1999). Global environmental impacts of agricultural expansion: The need for sustainable and efficient practices. *Proceedings of the National Academy of Sciences*, 96, 5995–6000.
- Van Der Gon, H. A. C. D., Kropff, M. J., van Breemen, N., Wassmann, R., Lantin, R. S., Aduna, E., ... van Laar, H. H. (2002). Optimizing grain yields reduces CH₄ emission from rice paddy fields. *Proceedings of the National Academy of Sciences*, 99, 12021–12024.
- Wang, Z. Y., Xu, Y. C., Li, Z., Guo, Y. X., Wassmann, R., Neue, H. U., ... Wang, Z. Z. (2000). A four-year record of methane emissions from irrigated rice fields in the Beijing region of China. *Nutrient Cycling in Agroecosystems*, 58, 55–63.

- Wang, L., Yan, X., Jiang, Y., Tian, Y., Deng, A., & Zhang, W. (2013). Differences in the characteristics of CH₄ emission between super-rice variety of Ningjing 1 and traditional Japanica rice variety. *China Journal Rice Science*, 27, 413–418. (in Chinese).
- Wassmann, R., Buendia, L. V., Lantin, R. S., Bueno, C. S., Lubigan, L. A., Umali, A., ... Neue, H. U. (2000). Mechanisms of crop management impact on methane emissions from rice fields in Los Baños, Philippines. Nutrient Cycling in Agroecosystems, 58, 107–119.
- Watanabe, A., Takeda, T., & Kimura, M. (1999). Evaluation of carbon origins of CH₄ emitted from rice paddies. *Journal of Geophysical Research*, 104, 13623–23630.
- Watanabe, A., Yamada, H., & Kimura, M. (2001). Effects of shifting growth stage and regulating temperature on seasonal variation of CH₄ emission from rice. *Global Biogeochemical Cycles*, 15, 729–739.
- Win, A. T., Toyota, K., Ito, D., Chikamatsu, S., Motobayashi, T., Takahashi, N., ... Hirasawa, T. (2016). Effect of two whole-crop rice (Oryza sativa L.) cultivars on methane emission and Cu and Zn uptake in a paddy field fertilized with biogas slurry. *Soil Science and Plant Nutrition*, 62, 99–105.
- Xie, Z., Zhu, J., Liu, G., Cadisch, G., Hasegawa, T., Chen, C. M., ... Zeng, Q. (2007). Soil organic carbon stocks in China and changes from 1980s to 2000s. *Global Change Biology*, 13, 1989–2007.
- Xu, Y., Wang, Z., Li, Z., & Wang, B. (1999). Effect of rice cultivars on methane emission from Beijing rice field. *Plant Nutrient Fertility Science*, 5, 93–96. (in Chinese).
- Yan, X., Cai, Z., Wang, S., & Smith, P. (2011). Direct measurement of soil organic carbon content change in the croplands of China. *Global Change Biology*, 17, 1487–1496.
- Yuan, L. (2015). The prospect of Chinese super hybrid rice breeding techniques. *Chinese Rural Discovery*, 30, 18–21. (in Chinese).
- Zhang, W., Cao, G., Li, X., Zhang, H., Wang, C., Liu, Q., ... Dou, Z. (2016). Closing yield gaps in China by empowering smallholder farmers. *Nature*, 537, 671–674.
- Zhang, Y., Jiang, Y., Li, Z., Zhu, X., Wang, X., Chen, J., ... Zhang, W. (2015). Aboveground morphological traits do not predict rice variety effects on CH₄ emissions. *Agriculture Ecosystems & Environment*, 208, 86–93.
- Zhang, H., Xue, Y., Wang, Z., Yang, J., & Zhang, J. (2009). Morphological and physiological traits of roots and their relationships with shoot growth in "super" rice. *Field Crops Research*, 113, 31–40.
- Zhao, X., Liu, S., Pu, C., Zhang, X., Xue, J., Zhang, R., ... Chen, F. (2016). Methane and nitrous oxide emissions under no-till farming in China: A meta-analysis. *Global Change Biology*, 22, 1372–1384.
- Zou, J., Huang, Y., Jiang, J., Zheng, X., & Sass, R. L. (2005). A 3-year field measurement of methane and nitrous oxide emissions from rice paddies in China: Effects of water regime, crop residue, and fertilizer application. *Global Biogeochemical Cycles*, 19, GB2021.

SUPPORTING INFORMATION

Additional Supporting Information may be found online in the supporting information tab for this article.

How to cite this article: Jiang Y, van Groenigen KJ, Huang S, et al. Higher yields and lower methane emissions with new rice cultivars. *Glob Change Biol.* 2017;23:4728–4738. https://doi.org/10.1111/gcb.13737